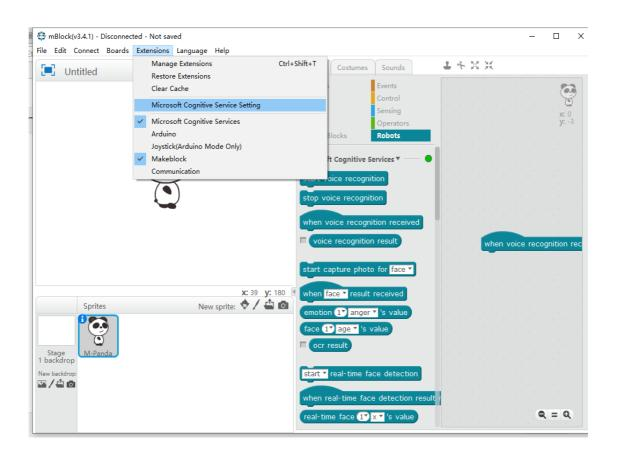
Microsoft Cognitive Service Setting

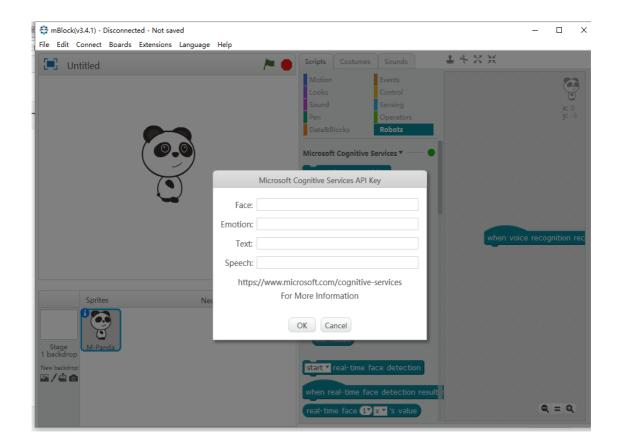
mBlock 3.4.1 verision published Microsoft Cognitive Service in extention function. In order to use Microsoft Cognitice Service on mBlock has to connect the software with Microsoft Cognitice Service API.

If you don't have Microsoft account, please sign up https://signup.live.com/

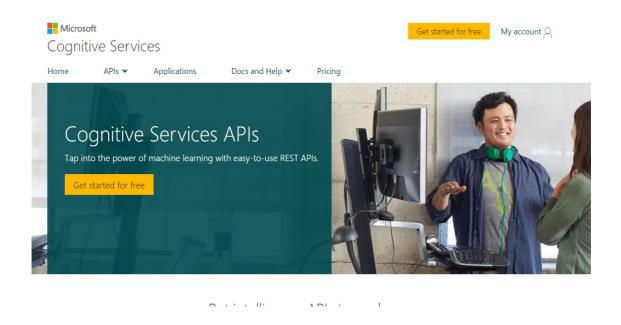
Step 1. Click Extensions Select Microsoft Cognitive Service Setting



Step 2. Click https://www.microsoft.com/cognitive-services



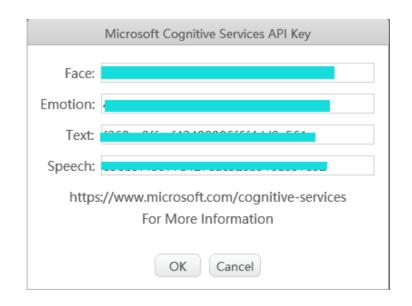
步骤 3. Click Get Start for free



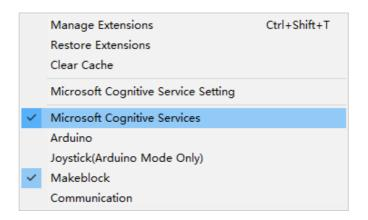
步骤 4. Sign up new API functions for current verision mBlock, Computer Vision, Emotion, Face, Bing Speech, which are current API function for mBlock.



Step 5. Copy the API keys into corresponding setting



Step 6. Enable the extension block.



Step7. Comfirm the API connected

